

EK-PRO Light process applications





INDEX

ABOUT US	4
APPLICATIONS	5
SERVICE	5
PRODUCTS	6
EXAMPLES OF APPLICATIONS	32

ABOUT US

Thanks to more than 90 years of experience in the design and production of burners, ELCO is nowadays a leading brand in the development of innovative combustion technologies, providing a comprehensive range of burners all around the world, from small burners for residential heating applications to high power burners dedicated to the industrial sector.

A long experience in developing customized burners for any requirement of the global market allows ELCO to guarantee reliability and excellent performance in any application area, even the most critical.

By linking a strong innovative ability to a developing will, ELCO is always ready to extend its technical and commercial proposal.

The continuous research has led to the acquirement of a specific know-how on many industrial processes and the possibility to develop advanced technology burners and industrial combustion systems combining together the use of conventional burners and duct burners.



APPLICATIONS

ELCO's industrial burners can be used in several production processes and with any fuel: natural gas, LPG, and lean gas in many mixtures.

Our combustion systems are developed and dimensioned to satisfy the needs of all the industrial thermal process on which they are installed.

The possibility of choosing within a wide range of products, the high flexibility of installation and the constant technical support and assistance allow our customers to find the correct solution to any problem of industrial combustion.

To do so, ELCO offers combustion systems throughout a proper selection of dedicated devices with the aim to satisfy the required specifications and offer the most appropriated solution for a wide range of application fields:

- Dryers
- Textile
- Industrial painting and coating
- Metallurgical
- Environment
- Heat surface treatment
- Automotive
- Paper
- Automation and supervising

SERVICE

ELCO is close to its Customers and, for this reason, is important for us to give all the necessary support, efficient and quick, whenever is necessary. Our service team has a long experience in field application and works together with our technical offices in order to provide the best solutions, following the customer from consulting and pre-sale to aftersale assistance.

Start-up and Commissioning

We are usually called to start-up our combustion system, and tuning our burners into the best configuration. This important task is fundamental to give to the customer the best performance in terms of emission levels and combustion efficiency.

Training of local personnel

Our engineers will transfer their knowledge to the customers, in order to guarantee the correct maintenance and management of the combustion system.

Evaluation and Revamping

Our company has the capabilities to evaluate your combustion system and all the equipment installed in order to provide technical service to upgrade your system.

A written relation with technical solutions, which enable our customer to choose the best way to act, based on its needs and financial possibilities, usually follows such activities.









PRODUCTS

MB LMT	8
MB LMT HCA	10
HTC, HTS, HTI	12
MVRT	22
DBC LD MB, DBC LLD MB	29
DBO, DBC	30
SSDBS	32
SSDBD	34
HGC	36



Industrial

painting and coating

76





Dryers

6

Metallurgical





Automation and supervising

Environment

Heat surface

treatment

Food

MB LMT



Monoblock High Ratio Regulation

The "MB LMT" (Mono-Block Low Medium Temperatures) gas burner series, thanks to a light and handy structure combined with reduced overall dimensions, is ideal for all the installations requiring

a compact and silent combustion group with high turndown ratio and a maximum temperature of process up to 600°C.

The burner structure is in carbon steel, while the parts in contact with the flame are in refractory steel and in nickelchrome alloys.

The gas train, the combustion air blower and the automatic burner control unit are located externally to the burner, with orientation that can be defined according to the installation requirements.

The completely automatic operation allows different regulation controls such as modulating on gas or modulating on ratio.

The air-fuel modulating version allows to reach a turn-down ratio of 30:1 with neutral combustion chamber.



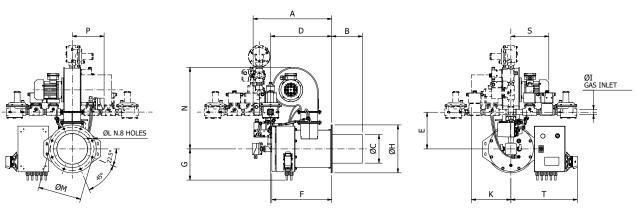


FEATURES

- Direct spark ignition, ionization flame detection electrode (UV cell on request)
- Standard for natural gas (LPG and other gaseous fuel on request)
- Turn down ratio 30:1
- Single phase or 3 phase motor, 50/60 Hz
- Available as packaged execution, with gas train according to EN 746-2 (or other required), on right or left hand
- Easy to install, start and operate



- Bricks, refractory: roller dryers, tunnel dryers, continuous and intermittent dryers
- Textile: stenters, dryers, polymerizers, printings dryers
- Surface treatment: painting dryers and kilns
- Paper: air heaters, for hood and dryers
- Converting: air heaters for rotogravures, flexographic and coupling and adhesive coating machines
- Food: cereal dryers, roasters, band ovens for bakeries
- Drying tobacco



Model	Α	В	øc	D	Е	F	G	ØН	ØI	к	ØL	ØМ	Ν	Р	S	т
MB LMT 90	510	210	110	400	220	350	207	220	1/2"	245	9,5	195	450	194	228	443
MB LMT 180	510	205	145	394	225	350	207	250	1"	245	9,5	225	480	194	228	463
MB LMT 235	510	205	145	394	225	350	207	250	1"	245	9,5	225	480	194	228	463
MB LMT 360	525	205	190	410	246	400	207	320	1"	263	11,5	290	545	212	253	493
MB LMT 525	625	215	220	490	294	450	207	370	1"	215	11,5	340	650	201	263	518
MB LMT 700	682	215	220	550	310	450	207	370	1"1/2	215	11,5	340	650	215	344	518
MB LMT 930	692	215	220	560	310	450	207	370	1"1/2	215	11,5	340	650	215	344	518
MB LMT 1450	760	277	280	610	375	500	230	460	2"	295	11,5	430	980	295	380	580

Note: overall dimensions may vary according to the gas train selected

TECHNICAL DATA

Model	MB LMT 90	MB LMT 180	MB LMT 235	MB LMT 360	MB LMT 525	MB LMT 700	MB LMT 930	MB LMT 1450
Minimum output	3 kW	6 kW	8 kW	12 kW	18 kW	23 kW	31 kW	48 kW
Maximum output	90 kW	180 kW	235 kW	360 kW	525 kW	700 kW	930 kW	1450 kW
Fuel				CH ₄	/ LPG			
Turn down ratio				30	: 1			
Operation				Air/Fuel N	lodulating			
Flame diameter*	160 mm	200 mm	200 mm	250 mm	300 mm	300 mm	350 mm	400 mm
Flame length*	500 mm	700 mm	850 mm	1000 mm	1200 mm	1500 mm	1600 mm	2500 mm
Gas supply pressure		50 ÷ 20)0 mbar			50 ÷ 20)0 mbar	
Electrical supply		230 V	/ 50 Hz - Single	phase		400 V /	50Hz - Three p	hases***
Ignition transformer				230 V 1x15	5 kV 25 mA			
Motor**	0,18 kW	0,18 kW	0,18 kW	0,37 kW	0,55 kW	0,75 kW	1,10 kW	2,20 kW
Installed power	0,70 kW	0,70 kW	0,70 kW	1,10 kW	1,30 kW	2,30 kW	2,30 kW	3,80 kW
Weight	35,0 kg	45,0 kg	45,0 kg	60,0 kg	75,0 kg	88,0 kg	90,0 kg	120,0 kg

*: 30% excess of air

**: Operation in zero backpressure combustion chamber; for different conditions, contact our Technical Service

***: Customer supplied direct wiring

MB LMT HCA



High Ratio Regulation

The "MB LMT HCA" (Mono-Block Low Medium Temperatures Hot Combustion Air) gas burner series, thanks to a light and handy structure combined with reduced overall dimensions, is ideal for all the installations requiring a compact and silent combustion group with high turn-down ratio and a maximum temperature of process up to 600°C.

The burner structure is in carbon steel, while the parts in contact with the flame are in refractory steel and in nickelchrome alloys. The burner body is insulated and covered by a protective metallic layer to prevent heat dispersion. The burner is able to receive hot air as comburent till a maximum temperature of 250°C and a minimum content of oxygen in the comburent air of 20%.

The gas train and the automatic burner control unit are located externally to the burner, with orientation that can be defined according to the installation requirements. The comburent air is usually provided under pressure by a

fan, not included in the supply.

Maximum thermal power is 700 kW (600.000 kcal/h) and minimum thermal power is 9 kW (9.740 kcal/h). The completely automatic operation allows different regulation controls such as on/off, high-low flame,

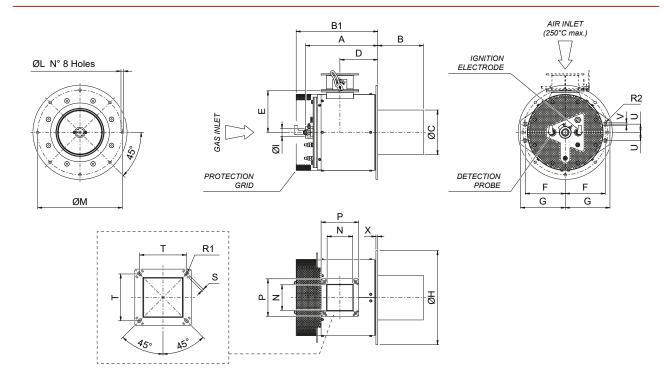
modulating on gas or modulating on ratio; this last control system allows to reach a turn-down ratio of 20:1 with neutral combustion chamber.



FEATURES

- Direct spark ignition, ionization flame detection electrode
- Standard for natural gas (LPG on request)
- Turn down ratio 20:1
- Available as packaged execution, with gas train valves according to EN 746-2 (or other required), on right or left orientation
- Easy to install, start and operate

- Bricks, refractory: roller dryers, tunnel dryers, continuous and intermittent dryers
- Textile: stenters, polymerisers, printings dryers
- Surface treatment: painting dryers and kilns
- Paper: air heaters, for hood and dryers
- Converting: air heaters for rotogravures, flexographic and coupling and adhesive coating machines
- Food: cereal dryers, roasters, band ovens for bakeries
- Environment: dryers for biomass, movable conveyor dryers, belt dryers



Model	Α	в	B1	øc	D	Е	F	G	ØН	ØI	ØL	ØМ	N	Р	R1	R2	S	т	υ	v	х
MB LMT HCA 180	247	195	295	145	155	150	140	155	320	1"	9,5	290	66	110	3,5	4,5	5,0	88,5	30	-	8
MB LMT HCA 235	247	195	295	145	155	150	140	155	320	1"	9,5	290	66	110	3,5	4,5	5,0	88,5	30	-	8
MB LMT HCA 360	305	195	345	190	160	180	170	190	400	1"	11,5	360	114	160	4,0	4,5	5,5	133,0	35	11	8
MB LMT HCA 525	345	206	395	220	210	220	195	215	450	1"1/2	11,5	420	144	190	5,0	4,5	5,0	163,5	35	11	8
MB LMT HCA 700	345	206	395	220	210	220	195	215	450	1"1/2	11,5	420	144	190	5,0	4,5	5,0	163,5	35	11	8

TECHNICAL DATA

Model	MB LMT HCA 180	MB LMT HCA 235	MB LMT HCA 360	MB LMT HCA 525	MB LMT HCA 700
Minimum output	9 kW	12 kW	18 kW	26 kW	35 kW
Maximum output	180 kW	235 kW	360 kW	525 kW	700 kW
Fuel			CH4 (LPG on request)	
Turn down ratio	20 : 1	20 : 1	20 : 1	20 : 1	20 : 1
Operation			Modulating (gas only)	
Maximum excess of air (With combustion air temp.: 250°C)	50% at 90 kW 30% at 180 kW	50% at 118 kW 30% at 235 kW	50% at 180 kW 30% at 360 kW	50% at 263 kW 30% at 525 kW	50% at 350 kW 30% at 700 kW
Flame diameter*	230 mm	230 mm	280 mm	330 mm	330 mm
Flame length*	700 mm	850 mm	1000 mm	1200 mm	1500 mm
Gas supply pressure	9 mbar	15 mbar	10 mbar	6 mbar	10 mbar
Air supply pressure	16 mbar	28 mbar	22 mbar	22 mbar	40 mbar
Weight	25 kg	25 kg	35 kg	42 kg	42 kg

*: 30% excess of air

HTC, HTS, HTI Intensive High/Medium Speed

The "HTC" (with concrete casting cone), "HTS" (with silicon carbide burner cone) and "HTI" (with steel flame tube) gas burner are blown-air burners that can operate with natural gas, LPG, lean gas and gas with low calorific power (on request).

The operation can be automatic or semi-automatic, and the burners are equipped with electric ignition and detection electrode.

These burner series are classified as "high/medium speed gas burners", with exhaust gases speed coming out from the flame cone from few m/s to 100 m/s, or even higher values according to the outlet diameter of the burner cone.

Combustion air temperature ranges from room temperature to 100 °C.

Because of its flexibility, these burners can be adjusted with a wide capacity range from 10:1 to 15:1 depending on the capacity of the burner.



🖄 🍪 🕅



FEATURES

- Direct spark ignition, ionization flame detection electrode (UV cell under request)
- Multifuel combustion head for natural gas and LPG
- Turn down ratio from 10:1 to 15:1 depending on the capacity of the burner
- Available as packaged execution, with gas train according to EN 746-2 (or other required), on right or left hand
- Easy to install, start and operate
- Supply available with the burner only or as dual bloc version



- All types of kilns, suitable for oxidative, stoichiometric or reducing combustion:
 - roller kilns, tunnel kilns, intermittent kilns, melting kiln
 - continuous and intermittent dryers
- Iron metallurgic industry
- Surface treatment
- Printing and packing: air heaters for rotogravures, flexographic and coupling and adhesive coating machines
- Food: roasters
- Drying tobacco
- And furthermore, for any application which requires a wide regulation automatic gas burner, capable of operating in a strong vacuum or with strong counter-pressure

RANGE OVERVIEW



Concrete casting burner cone

HTC 3500 S/0 PC 3500 kW

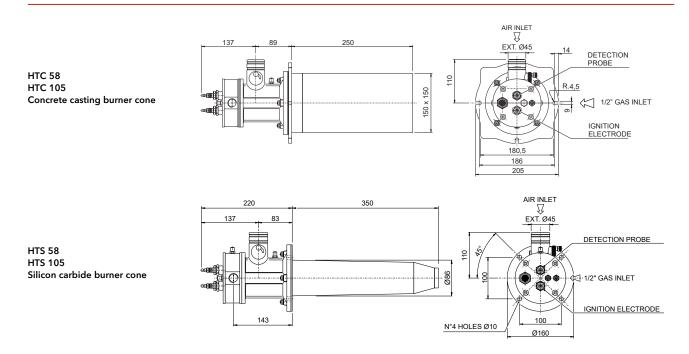


Silicon carbide burner cone



Steel flame tube

Model	Max output	Model	Max output	Model	Max output
HTC 58 S/30	58 kW	HTS 58 S/70	58 kW	HTI 58 S/30	58 kW
HTC 105 S/30	105 kW	HTS 105 S/70	105 kW	HTI 105 S/30	105 kW
HTC 190 S/0	190 kW	HTS 190 S/90	190 kW	HTI 190 S/0	190 kW
HTC 220 S/0	220 kW	HTS 220 S/90	220 kW	HTI 220 S/0	220 kW
HTC 300 S/0	300 kW	HTS 300 S/90	300 kW	HTI 300 S/0	300 kW
HTC 450 S/0	450 kW	HTS 450 S/90	450 kW	HTI 850	850 kW
HTC 850 S/0 PC	850 kW			HTI 1160	1160 kW
HTC 1160 S/0 PC	1160 kW			HTI 1750	1750 kW
HTC 1750 S/0 PC	1750 kW			HTI 3500	3500 kW
HTC 2325 S/0 PC	2325 kW				



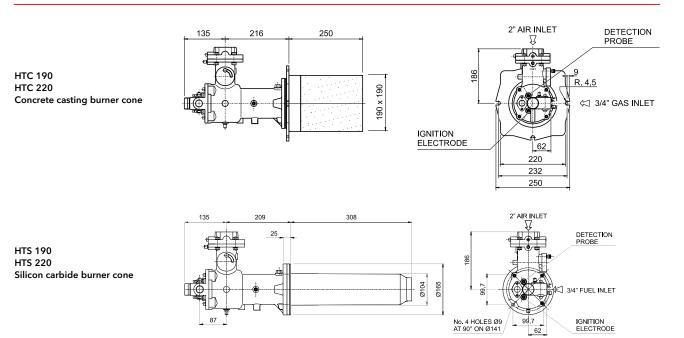
TECHNICAL DATA

Model	HTC 58 S/30.40	HTC 58 S/30.50	HTC 58 S/30.60	HTC 105 S/30.40	HTC 105 S/30.50	HTC 105 S/30.60		
Maximum output	5	8 kW (50000 kcal/	'n)	10)5 kW (90300 kcal	/h)		
Fuel		CH4 / LPG		CH4 / LPG				
Burner cone material		Concrete casting			Concrete casting			
Cone outlet diameter	Ø40 mm	Ø50 mm	Ø60 mm	Ø40 mm	Ø50 mm	Ø60 mm		
Maximum excess of air	100%	at 29 kW (25000	kcal/h)	100% a	at 52,5 kW (45150	kcal/h)		
Maximum excess of gas	35%	at 58 kW (50000 k	cal/h)	35% at 105 kW (90300 kcal/h)				
Flame diameter*	60 mm	70 mm	80 mm	60 mm	70 mm	80 mm		
Flame length*	500 mm	450 mm	400 mm	700 mm	650 mm	600 mm		
Gas supply pressure	31 mbar	40 mbar	35 mbar	80 mbar	80 mbar	80 mbar		
Air supply pressure	30 mbar	35 mbar	30 mbar	83 mbar	83 mbar	83 mbar		
Weight (burner cone included)	21,0 kg	20,6 kg	20,3 kg	21,0 kg	20,6 kg	20,3 kg		

Model	HTS 58 S/70.38	HTS 105 S/70.38
Maximum output	58 kW (50000 kcal/h)	105 kW (90300 kcal/h)
Fuel	CH4 (LPG and other gases on request)	CH4 (LPG and other gases on request)
Burner cone material	Silicon carbide	Silicon carbide
Cone outlet diameter	Ø38 mm	Ø38 mm
Maximum excess of air	100% at 29 kW (25000 kcal/h)	100% at 52,5 kW (45150 kcal/h)
Maximum excess of gas	35% at 58 kW (50000 kcal/h)	35% at 105 kW (90300 kcal/h)
Flame diameter*	60 mm	60 mm
Flame length*	500 mm	650 mm
Gas supply pressure	38 mbar	80 mbar
Air supply pressure	34 mbar	80 mbar
Weight (burner cone included)	6,5 kg	6,5 kg

*: Stoichiometric conditions

Special executions on request.



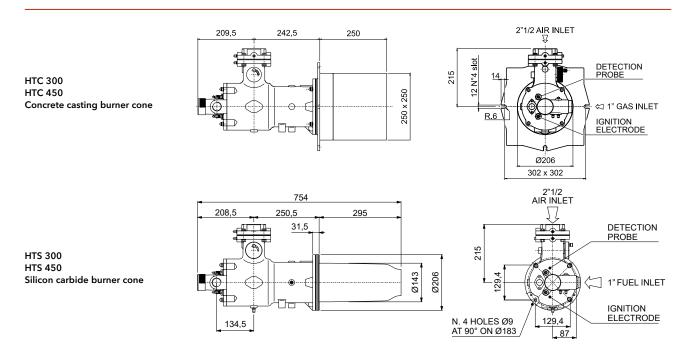
TECHNICAL DATA

Model	HTC 190 S/0.62	HTC 190 S/0.90	HTC 190 S/0.140	HTC 220 S/0.62	HTC 220 S/0.90	HTC 220 S/0.140
Maximum output	19	0 kW (165000 kca	il/h)	22	0 kW (189200 kca	ıl/h)
Fuel		CH4 / LPG			CH4 / LPG	
Burner cone material		Concrete casting			Concrete casting	
Cone outlet diameter	Ø62 mm	Ø90 mm	Ø140 mm	Ø62 mm	Ø90 mm	Ø140 mm
Maximum excess of air	100%	at 95 kW (82000	kcal/h)	100%	at 110 kW (94600	kcal/h)
Maximum excess of gas	35% a	t 190 kW (164000	kcal/h)	35% a	t 220 kW (189200	kcal/h)
Flame diameter*	85 mm	110 mm	160 mm	85 mm	110 mm	160 mm
Flame length*	600 mm	500 mm	400 mm	600 mm	500 mm	400 mm
Gas supply pressure	35 mbar	18 mbar	18 mbar	47 mbar	24 mbar	24 mbar
Air supply pressure	58 mbar	43 mbar	43 mbar	76 mbar	57 mbar	57 mbar
Weight (burner cone included)	35,0 kg	34,0 kg	33,5 kg	35,0 kg	34,0 kg	33,5 kg

Model	HTS 190 S/90.65	HTS 220 S/90.65
Maximum output	190 kW (163400 kcal/h)	220 kW (189200 kcal/h)
Fuel	CH4 (LPG and other gases on request)	CH4 (LPG and other gases on request)
Burner cone material	Silicon carbide	Silicon carbide
Cone outlet diameter	Ø65 mm	Ø65 mm
Maximum excess of air	100% at 95 kW (81700 kcal/h)	100% at 110 kW (94600 kcal/h)
Maximum excess of gas	35% at 190 kW (163400 kcal/h)	35% at 220 kW (189200 kcal/h)
Flame diameter*	85 mm	90 mm
Flame length*	600 mm	700 mm
Gas supply pressure	51 mbar	69 mbar
Air supply pressure	80 mbar	105 mbar
Weight (burner cone included)	9 kg	9 kg

*: Stoichiometric conditions

Special executions on request.



TECHNICAL DATA

Model	HTC 300 S/0.150	HTC 450 S/0.150
Maximum output	300 kW (260000 kcal/h)	450 kW (390000 kcal/h)
Fuel	CH4 / LPG	CH4 / LPG
Burner cone material	Concrete casting	Concrete casting
Cone outlet diameter	Ø150 mm	Ø150 mm
Maximum excess of air	100% at 250 kW (215000 kcal/h)	100% at 250 kW (215 ⁻ 000 kcal/h)
Maximum excess of gas	35% at 300 kW (260000 kcal/h)	35% at 450 kW (390 [.] 000 kcal/h)
Flame diameter*	170 mm	180 mm
Flame length*	500 mm	600 mm
Gas supply pressure	20 mbar	42 mbar
Air supply pressure	22 mbar	50 mbar
Weight (burner cone included)	73,0 kg	73,0 kg

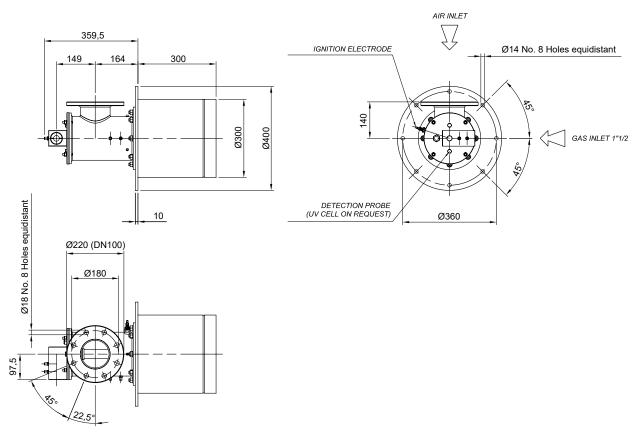
Model	HTS 300 S/90.85	HTS 450 S/90.85	
Maximum output	300 kW (260000 kcal/h)	450 kW (390000 kcal/h)	
Fuel	CH4 (LPG and other gases on request)	CH4 (LPG and other gases on request)	
Burner cone material	Silicon carbide	Silicon carbide	
Cone outlet diameter	Ø85 mm	Ø85 mm	
Maximum excess of air	100% at 250 kW (215000 kcal/h)	100% at 250 kW (215 ⁻ 000 kcal/h)	
Maximum excess of gas	35% at 300 kW (260000 kcal/h)	35% at 450 kW (390'000 kcal/h)	
Flame diameter*	100 mm	105 mm	
Flame length*	530 mm	700 mm	
Gas supply pressure	36 mbar	82 mbar	
Air supply pressure	43 mbar	94 mbar	
Weight (burner cone included)	30 kg	30 kg	

*: Stoichiometric conditions

Special executions on request.

HTC 850

Concrete casting burner cone

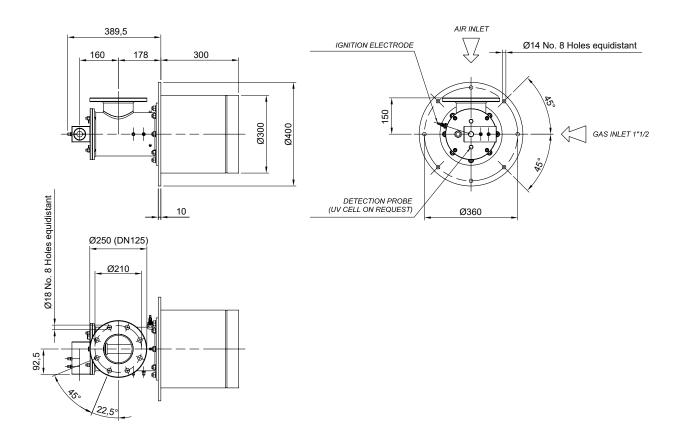


TECHNICAL DATA

Model	HTC 850 S/0 PC .180		
Maximum output	850 kW (730000 kcal/h)		
Fuel	CH4 / LPG		
Burner cone material	Concrete casting		
Cone outlet diameter	Ø180 mm		
Maximum excess of air	100% at 425 kW (365000 kcal/h)		
Maximum excess of gas	35% at 850 kW (7300000 kcal/h)		
Flame diameter*	200 mm		
Flame length*	1000 mm		
Gas supply pressure	53 mbar		
Air supply pressure	62 mbar		
Weight (burner cone included)	84,0 kg		

*: Stoichiometric conditions

HTC 1160 Concrete casting burner cone



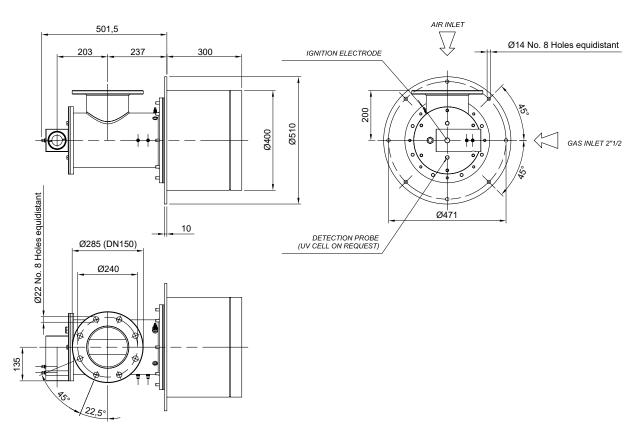
TECHNICAL DATA

Model	HTC 1160 S/0 PC .200		
Maximum output	1160 kW (1000 Mcal/h)		
Fuel	CH ₄ / LPG		
Burner cone material	Concrete casting		
Cone outlet diameter	Ø200 mm		
Maximum excess of air	100% at 580 kW (500 Mcal/h)		
Maximum excess of gas	35% at 1160 kW (1000 Mcal/h)		
Flame diameter*	220 mm		
Flame length*	1300 mm		
Gas supply pressure	30 mbar		
Air supply pressure	45 mbar		
Weight (burner cone included)	112 kg		

*: Stoichiometric conditions

HTC 1750

Concrete casting burner cone

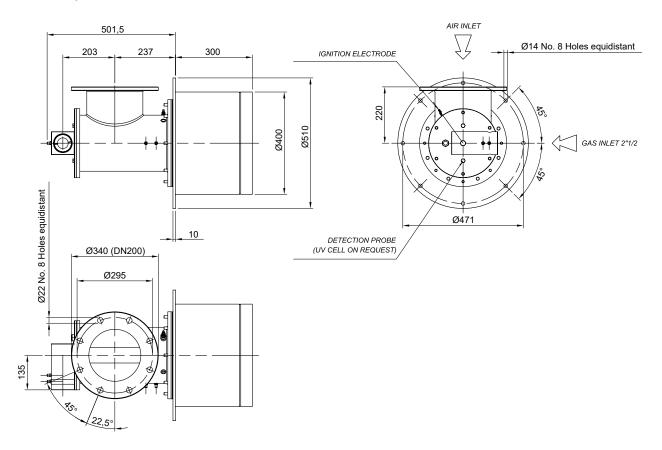


TECHNICAL DATA

Model	HTC 1750 S/0 PC .250		
Maximum output	1750 kW (1500 Mcal/h)		
Fuel	CH4 / LPG		
Burner cone material	Concrete casting		
Cone outlet diameter	Ø250 mm		
Maximum excess of air	100% at 875 kW (750 Mcal/h)		
Maximum excess of gas	35% at 1750 kW (1500 Mcal/h)		
Flame diameter*	270 mm		
Flame length*	1800 mm		
Gas supply pressure	45 mbar		
Air supply pressure	45 mbar		
Weight (burner cone included)	255 kg		

*: Stoichiometric conditions

HTC 2325 Concrete casting burner cone



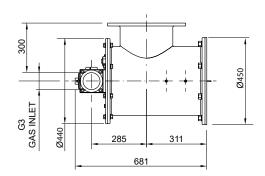
TECHNICAL DATA

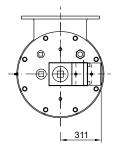
Model	HTC 2325 S/0 PC .225		
Maximum output	2325 kW (2000 Mcal/h)		
Fuel	CH4 / LPG		
Burner cone material	Concrete casting		
Cone outlet diameter	Ø225 mm		
Maximum excess of air	100% at 1163 kW (1000 Mcal/h)		
Maximum excess of gas	35% at 2325 kW (2000 Mcal/h)		
Flame diameter*	250 mm		
Flame length*	1700 mm		
Gas supply pressure	40 mbar		
Air supply pressure	40 mbar		
Weight (burner cone included)	270 kg		

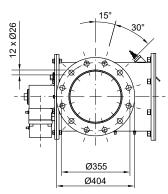
*: Stoichiometric conditions

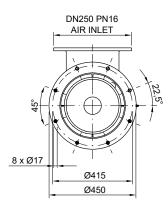
HTC 3500

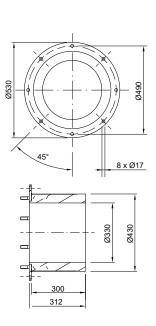
Concrete casting burner cone











TECHNICAL DATA

Model	HTC 3500 S/0 PC .250			
Maximum output	3500 kW			
Fuel	CH4 / LPG			
Burner cone material	Concrete casting			
Cone outlet diameter				
Maximum excess of air				
Maximum excess of gas				
Flame diameter*				
Flame length*	Depending on installation requirements			
Gas supply pressure				
Air supply pressure				
Weight (burner cone included)				

*: Stoichiometric conditions

MVRT Metallic Volumetric for Radiant tube

🕅 🐝 🕅

The "MVRT" range offers blown-air burners suitable to work with natural gas; versions for LPG, lean gas and gas with low calorific power are available on request.

These burners are designed for installation in all processes where it is necessary to obtain a deeply oxidizing combustion to limit the working temperature.

The completely automatic operation allows regulations with high/low flame or air/gas modulating; this last version gives the possibility to obtain max÷min regulation ratio up to 10:1. The maximum thermal potentiality is 800 kW (688000 kcal/h) while the minimum can come up to 7 kW (6000 kcal/h). Combustion air temperature required for this burner can vary from room temperature up to 100 °C.

Particular attention has been dedicated to the CO and NOx emissions produced by the combustion process. Burner structure of model MVRT 70, 140 and 280 is painted casting, with body in cast iron, and the back in aluminium; the burner body of model 520 and 800 is made out of carbon steel. All parts in direct contact with the flame are made of refractory steel and Nickel-Chrome alloys.

The burner has ignition and flame detection electrodes, pressure switch to measure air and gas instantaneous flows, and flame indicating light.



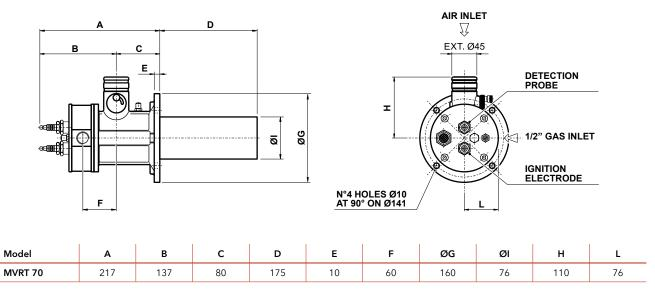
FEATURES

- Burner for radiant tube to heat liquid tanks
- Direct spark ignition, ionization flame detection electrode
- Combustion head for natural gas; LPG and other gases on request
- Turn down ratio 10:1
- Available as complete version with gas train, according to EN746-2 on right or left hand
- Easy to install, start and operate

- All types of kilns, suitable for oxidative, stoichiometric or reducing combustion
- Bricks, refractory:
 - roller kilns, tunnel kilns, intermittent kilns, melting kilns
- continuous and intermittent dryers
- Iron metallurgic industry
- Surfaces treatment
- Printing and packing: air heaters for rotogravures, flexographic and coupling and adhesive coating machines
- Food: cereal dryers, roasters
- Drying tobacco
- And furthermore, for any application which requires a wide regulation automatic gas burner, capable of operating in a strong vacuum or with strong counter-pressure

RANGE OVERVIEW

Model	Max output	
MVRT 70	70 kW	C
MVRT 140	140 kW	
MVRT 280	280 kW	
MVRT 520	520 kW	
MVRT 800	800 kW	

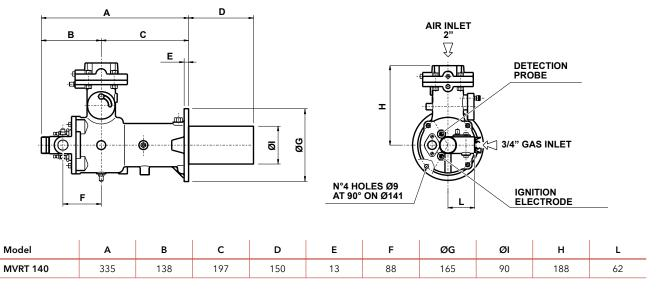


Note: overall dimensions may vary according to the gas train selected

TECHNICAL DATA

Model	MVRT 70	
Minimum output	7 kW (6000 kcal/h)	
Maximum output	70 kW (60000 kcal/h)	
Fuel	CH4 (LPG and other gases on request)	
Flame tube material	Ni-Cr Alloy	
Flame tube diameter	Ø76 mm	
Maximum excess of air	200% at 314 kW (30000 kcal/h)	
Maximum excess of gas	30%	
Flame diameter*	60 mm	
Flame length*	500 mm	
Gas supply pressure	40 mbar	
Air supply pressure	30 mbar	
Weight	8 kg	

*: Stoichiometric conditions

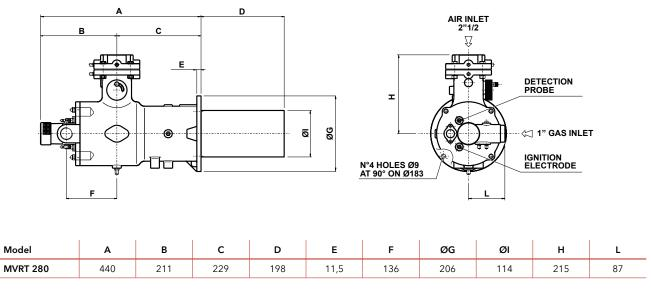


Note: overall dimensions may vary according to the gas train selected

TECHNICAL DATA

Model	MVRT 140		
Model			
Minimum output	14 kW (12000 kcal/h)		
Maximum output	140 kW (120000 kcal/h)		
Fuel	CH₄ (LPG and other gases on request)		
Flame tube material	Ni-Cr Alloy		
Flame tube diameter	Ø90 mm		
Maximum excess of air	200% at 70 kW (60200 kcal/h)		
Maximum excess of gas	30%		
Flame diameter*	80 mm		
Flame length*	700 mm		
Gas supply pressure	55 mbar		
Air supply pressure	14 mbar		
Weight	10,5 kg		

*: Stoichiometric conditions

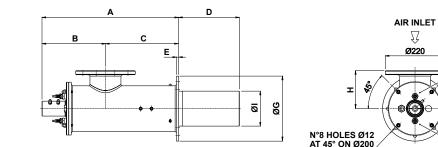


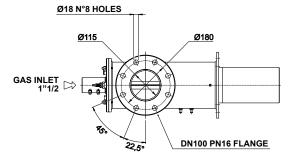
Note: overall dimensions may vary according to the gas train selected

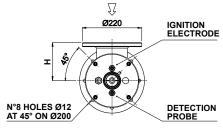
TECHNICAL DATA

Model	MVRT 280
Minimum output	28 kW (24000 kcal/h)
Maximum output	280 kW (240000 kcal/h)
Fuel	CH4 (LPG and other gases on request)
Flame tube material	Ni-Cr Alloy
Flame tube diameter	Ø114 mm
Maximum excess of air	200% at 140 kW (120000 kcal/h)
Maximum excess of gas	30%
Flame diameter*	100 mm
Flame length*	700 mm
Gas supply pressure	50 mbar
Air supply pressure	35 mbar
Weight	28 kg

*: Stoichiometric conditions







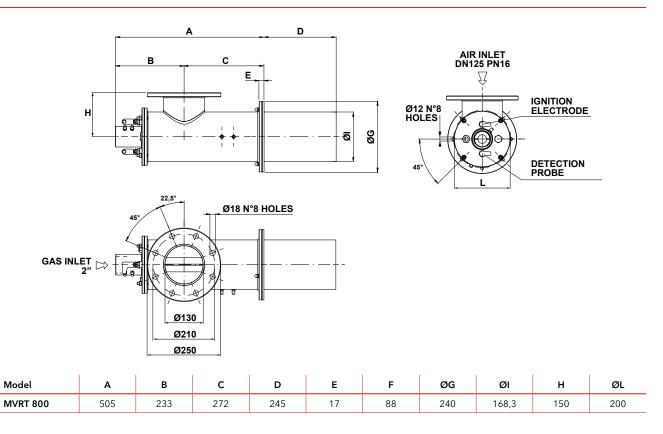
Model	Α	В	с	D	E	ØG	ØI	н
MVRT 520	504	234	270	225	8	240	129	140

Note: overall dimensions may vary according to the gas train selected

TECHNICAL DATA

Model	MVRT 520		
Minimum output	52 kW (45000 kcal/h)		
Maximum output	520 kW (450000 kcal/h)		
Fuel	CH ₄ (LPG and other gases on request)		
Flame tube material	Ni-Cr Alloy		
Flame tube diameter	Ø129 mm		
Maximum excess of air	200% at 260 kW (223600 kcal/h)		
Maximum excess of gas	30%		
Flame diameter*	150 mm		
Flame length*	900 mm		
Gas supply pressure	65 mbar		
Air supply pressure	18 mbar		
Weight	26 kg		

*: Stoichiometric conditions



Note: overall dimensions may vary according to the gas train selected

TECHNICAL DATA

Model	MVRT 800
Model	WWT 000
Minimum output	80 kW (68800 kcal/h)
Maximum output	800 kW (688000 kcal/h)
Fuel	CH4 (LPG and other gases on request)
Flame tube material	Ni-Cr Alloy
Flame tube diameter	Ø168 mm
Maximum excess of air	200% at 580 kW (500000 kcal/h)
Maximum excess of gas	30%
Flame diameter*	140 mm
Flame length*	1500 mm
Gas supply pressure	25 mbar
Air supply pressure	25 mbar
Weight	28 kg

*: Stoichiometric conditions

DBC LD MB, DBC LLD MB

Monobloc Air Duct Burners

Duct burners are ideal for generating volumes of clean, hot air.

The turn down ratio of the range goes from 10:1 to 15:1, depending on the model chosen.

Applications include oven, dryers, fume incinerators, and similar industrial equipment.

All models feature an integral combustion air blower mounted on the burner's steel case.

By supplying the correct air volume and pressure to the burner, the blower allows stable operation over a wide range of duct velocities without installing a profile plate around the burner.

Burner installation must be in suction (or slightly in pressure on demand).



😂 🖾 🚔 🚳

FEATURES

- Can be direct spark ignited
- Does not require low-fire bypass air, eliminating the need for piping and check valve
- Simplified set-up with pressure taps for gas, air and chamber
- Inputs up to 750 kW for LD versions and 1500 kW for LLD versions
- Standard executions for methane (LPG and other fuels on request)
- Burner mounting arrangements include duct fixing flange and electrodes

RANGE OVERVIEW

With LLD modules:

Models	Capacity (kW)
DBC LLD MB 6"	75
DBC LLD MB 12"	150
DBC LLD MB 18"	225
DBC LLD MB 24"	300
DBC LLD MB 30"	375
DBC LLD MB 36"	450
DBC LLD MB 42"	525
DBC LLD MB 48"	600
DBC LLD MB 54"	675
DBC LLD MB 60"	750

With LD modules:

Models	Capacity (kW)
DBC LD MB 6"	150
DBC LD MB 12"	300
DBC LD MB 18"	450
DBC LD MB 24"	600
DBC LD MB 30"	750
DBC LD MB 36"	900
DBC LD MB 42"	1050
DBC LD MB 48"	1200
DBC LD MB 54"	1350
DBC LD MB 60"	1500



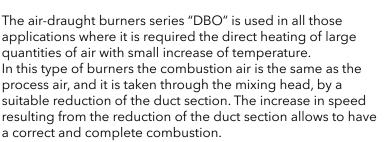
The size of each model indicates the length of the burner module expressed in inches

Power developed by a 12" module: LLD = 150 kW LD = 300 kW



Performance data and dimensions depends on the requirements of the installation. Contact our sales network to receive more information on this burner range.


DBO "Open Back" Monobloc Air Duct Burners



The application of this kind of burner is possible only when free oxygen is higher than 19% and when in the process air there are no solvents nor other gases in such a concentration to cause uncontrolled combustion reactions.

This type of heating has an efficiency of 100% because the whole combustion energy is transferred directly to the process (direct exchange combustion).

This direct exchange gas burners series is extremely flexible and can be installed in a large number of industrial processes.



🔊 🖾 🚔 🍪

The burner consists of a plate to which the mixing head is fixed (positioned in the centre of the duct). Outside the plate there are the control board with flame control equipment, the interception and regulation gas train and the flame detector.

The mixing heads have a modular design to obtain a distribution of the power on a surface suitable to allow a correct mixing with the process air.

The installation must be done to give a speed of process air of 20 m/s with a pressure drop of approximately 2 mbar.




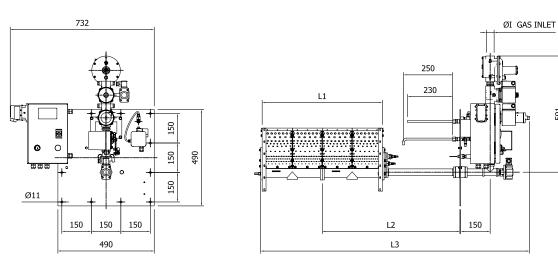
FEATURES

- Direct spark ignition or indirect by gas pilot integrated on the burner module
- Ionization flame detection by electrode or by UV cell
- Combustion head for natural gas (LPG or other fuels on request)
- Turn down ratio 10:1
- Available with thermoregulator
- Available as packaged execution, with gas train according to EN 746-2 (or other required)
- Easy to install, start and operate

DBC "Close Back" Monobloc Air Duct Burners

"Close Back" version of the ELCO duct burner range is also available. Contact our sales network to receive more information on this burner range.





Model	ØI	L1	L2	L3
DBO/S LE LLD 12"	1"	307	548	1063
DBO/S LE LLD 24"	1"	611	700	1367
DBO/S LE LLD 36"	1"	915	852	1671
DBO/S LE LLD 48"	1"	1219	1004	1975

2 diameters of the gas supply pipe available depending on the capacity and the length of the burner:

S = small0 = large

i

2 different widths of the air/gas mixing flaps: LE = narrow LLE = large

Power developed by each 12" module: LLD = 150 kW LD = 300 kWD = 450 kW

591

TECHNICAL DATA

Model	DBO 12	DBO 24	DBO 36	DBO 48		
Minimum output	15 kW	30 kW	45 kW	60 kW		
Maximum output	150 kW	300 kW	450 kW	600 kW		
Fuel	Natural Gas (NCV 9,6 kW/Nm³) (LPG or other fuels on request)					
Gas supply pressure	70 ÷ 200 mbar					
Burner screen material	Ni-Cr Alloy					
Flame length*	150 mm	200 mm	250 mm	300 mm		
Process air pressure drops*	2 mbar					
Upstream burner max temperature	200 °C					
Downstream burner max temperature	300 °C					
Minimum process air oxygen percentage	19%					
Weight (burner cone included)	33 kg	39 kg	46 kg	50 kg		

*: with process air speed of 20 m/s

SSDBS Self standing air duct burners Single line



The air duct burners series "SSDBS" is used in every type of industrial processes where it is required the direct heating of ducted air.

The package is composed by a modular burner properly dimensioned and assembled in order to guarantee the best heat exchange between the process air and the combustion products.

At the bottom part of the burner body it will be created an air box that will compose the structure of burner. The air box, made with a modular structure like the burner itself, is composed by reinforced stainless or carbon steel and houses the special process air fans, properly dimensioned for the duct burner feeding.

The gas train is fixed to the burner structure under the airbox and is housed along the entire length of the burner. The junction box containing the transformer igniter and the terminal board is fixed on a side of the burner structure. The control panel is supplied separately from the burner (not assembled to the structure) and complete with the multipolar wire for the connection to the junction box (standard cable length 5 m, other lengths on request).

The ignition of the duct burner is preferentially done with a pilot burner; the two main steps, ignition and operation, are managed by the flame control installed inside the control panel.



Capacity developed on single burner only

The burner unit is supplied with supporting foots for a vertical installation.

No installation works are required in place except connection to gas and electricity.



FEATURES

- Ignition of the main burner through integrated pilot
- Flame detection with ionization electrode (one for length up to 1200 mm, two for higher burner lengths) or with UV cell (optional)
- Standard executions for methane (LPG and other fuels on request)
- Regulation: gas modulant, with by-pass for discharge procedures of the dryer
- Thermoregulator (optional) floating or analog positionable on the control board
- Complete version with gas train according to EN 746-2 (other regulations if required) and control panel
- Max inlet comburent air: 70°C

- All types of application in which a large exchange surface between exhaust gases and process air is required and to have a fast and uniform mixing, in particular cereals dryers
- All those applications in which a direct exchange gas burner at large regulation and automatic working is required

REGULATION TYPE

• **Gas Modulant:** provides for the adjustment of the fuel only via floating or analog (optional) motorized valve, while the flow rate of the process air is calibrated to allow the combustion at maximum capacity. Max. ÷ min. ratio 10:1

TECHNICAL DATA

Model	SSDBS 400	SSDBS 600	SSDBS 800	SSDBS 1000	SSDBS 1200	SSDBS 1500	SSDBS 1750	SSDBS 2000
Maximum output	0,4 MW	0,6 MW	0,8 MW	1,0 MW	1,2 MW	1,5 MW	1,75 MW	2,0 MW
Fuel		CH4 / LPG						
Gas supply pressure		300 ÷ 350 mbar						
Gas inlet	1"	1"1/2	1"1/2	1"1/2	1"1/2	1"1/2	2"	2"
Burner length	640 mm	795 mm	945 mm	945 mm	945 mm	1249 mm	1249 mm	1553 mm
Burner width	270 mm	270 mm	270 mm	270 mm	270 mm	270 mm	270 mm	270 mm
Burner height	1500 mm	1500 mm	1500 mm	1500 mm	1500 mm	2000 mm	2000 mm	2000 mm
Electrical supply		400 V / 50 Hz + N + Ground						
Motor	1 x 1,1 kW	1 x 1,5 kW	1 x 1,5 kW	1 x 1,5 kW	1 x 2,2 kW	1 x 2,2 kW	1 x 2,2 kW	1 x 3 kW

Model	SSDBS 2500	SSDBST 2500	SSDBS 3000	SSDBS 3200	SSDBS 3500	SSDBS 4000	SSDBS 5000	SSDBS 6000
Maximum output	2,5 MW	2,5 MW	3,0 MW	3,2 MW	3,5 MW	4,0 MW	5,0 MW	6,0 MW
Fuel		CH4 / LPG						
Gas supply pressure		300 ÷ 350 mbar						
Gas inlet	2"	2"	2"	DN65	DN65	DN65	DN65	DN80
Burner length	1857 mm	1486 mm	2465 mm	2465 mm	3073 mm	3681 mm	3681 mm	4593 mm
Burner width	270 mm	337 mm	270 mm	270 mm	270 mm	270 mm	270 mm	270 mm
Burner height	2000 mm	2000 mm	2000 mm	2000 mm	2000 mm	2000 mm	2000 mm	2000 mm
Electrical supply		400 V / 50 Hz + N + Ground						
Motor	1 x 3 kW	1 x 3 kW	2 x 2,2 kW	2 x 2,2 kW	2 x 2,2 kW	2 x 3 kW	2 x 3 kW	3 x 3 kW



"Open Back" version for these models is available on request

Performance data and dimensions are guidelines only. Models with different powers can be evaluated.

SSDBD Self standing air duct burners Dual line

The air duct burners series "SSDBD" is used in every type of industrial processes where it is required the direct heating of ducted air.

The package is composed by a modular burner properly dimensioned and assembled in order to guarantee the best heat exchange between the process air and the combustion products.

At the bottom part of the burner body it will be created an air box that will compose the structure of burner. The air box, made with a modular structure like the burner itself, is composed by reinforced stainless or carbon steel and houses the special process air fans, properly dimensioned for the duct burner feeding.

The gas train is fixed to the burner structure under the airbox and is housed along the entire length of the burner. The junction box containing the transformer igniter and the terminal board is fixed on a side of the burner structure. The control panel is supplied separately from the burner (not assembled to the structure) and complete with the multi-polar wire for the connection to the junction box (standard cable length 5 m, other lengths on request). The ignition of the duct burner is preferentially done with a pilot burner; the two main steps, ignition and operation, are managed by the flame control installed inside the control panel.

The burner unit is supplied with supporting foots for a vertical installation.

No installation works are required in place except connection to gas and electricity.



🔊 🖾 🚔 🍪

i d

Capacity developed on two parallel burners

FEATURES

- Ignition of the main burner through integrated pilot
- Flame detection with ionization electrode (one for length up to 1200 mm, two for higher burner lengths) or with UV cell (optional)
- Standard executions for methane (LPG and other fuels on request)
- Regulation: gas modulant, with by-pass for discharge procedures of the dryer
- Thermoregulator (optional) floating or analog positionable on the control board
- Complete version with gas train according to EN 746-2 (other regulations if required) and control panel
- Max inlet comburent air: 70°C

- All types of application in which a large exchange surface between exhaust gases and process air is required and to have a fast and uniform mixing, in particular cereals dryers
- All those applications in which a direct exchange gas burner at large regulation and automatic working is required

REGULATION TYPE

• **Gas Modulant:** provides for the adjustment of the fuel only via floating or analog (optional) motorized valve, while the flow rate of the process air is calibrated to allow the combustion at maximum capacity. Max. ÷ min. ratio 10:1

TECHNICAL DATA

Model	SSDBD 3000	SSDBD 4000	SSDBD 5000	SSDBD 6000	SSDBD 7000		
Maximum output	3,0 MW	4,0 MW	5,0 MW	6,0 MW	7,0 MW		
Fuel		CH4 / LPG					
Gas supply pressure		300 ÷ 350 mbar					
Gas inlet	2"	DN65	DN65	DN80	DN80		
Burner length	1249 mm	1857 mm	2465 mm	3073 mm	3681 mm		
Burner width	890 mm	890 mm	890 mm	890 mm	890 mm		
Burner height	2000 mm	2000 mm	2000 mm	2000 mm	2000 mm		
Electrical supply		400 V / 50 Hz + N + Ground					
Motor	2 x 2,2 kW	2 x 3,0 kW	2 x 3,0 kW	4 x 2,2 kW	4 x 3,0 kW		

Model	SSDBD 8000	SSDBD 9000	SSDBD 10000	SSDBD 11000	SSDBD 14000			
Maximum output	8,0 MW	9,0 MW	10,0 MW	11,0 MW	14,0 MW			
Fuel		CH4 / LPG						
Gas supply pressure		300 ÷ 350 mbar						
Gas inlet	DN80	DN100	DN100					
Burner length	3681 mm	4593 mm	4593 mm					
Burner width	890 mm	890 mm	890 mm	890 mm	890 mm			
Burner height	2000 mm	2000 mm	2000 mm	2000 mm	2000 mm			
Electrical supply		400 V / 50 Hz + N + Ground						
Motor	4 x 3,0 kW	6 x 3,0 kW	6 x 3,0 kW					



"Open Back" version for these models is available on request

Performance data and dimensions are guidelines only. Models with different powers can be evaluated.

HGC Hot air generators



The "HGC" air draught generator line is used in all those applications where it is required a direct air heating during industrial process.

The assembly is made up of a duct section with suitable materials resistant to temperature and/or treated fluid, a "DBC" burner correctly dimensioned and assembled, in order to allow the best exchange between combusted gas and process air. External to the duct there are the control board with flame control equipment, the interception and regulation gas train and the flame detector.



Comburent air can be supplied by an electro-blowing fan suitable dimensioned, which carries the comburent to the mixing head through a duct.

The combustion air can be obtained also by process, using an "Open Back" module (DBO). In this case, a part of the process fluid is conveyed to the mixing head by means of an increase in speed, due to a narrowing of the channel in which the burner is located. This application is possible only when oxygen level is higher than 19% during the process fuel.

This direct exchange gas burner series is extremely flexible and allows an installation in a large number of operating conditions, classified according to the working temperature and to the operation type of fuel and comburent flow.

"Open Back":	T max (upstream burner)	= 100 °C
	T max (downstream burner)	= 300 °C
"Close Back":	T max (upstream burner)	= 200 °C
	T max (downstream burner)	= 500 °C



FEATURES

- Main module direct electrical ignition by electrode; or indirect by a pilot incorporated in burner structure
- Flame detection with ionization electrode or UV cell
- Standard executions for methane (LPG and other gases on request)
- Gas modulant regulation
- Available as complete version with gas train and control board in compliance with EN 746-2 (other regulations if required)

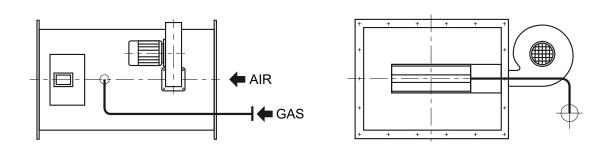
- All types of application in which a large exchange surface between combustion gas and process air is required, and it's necessary a fast and uniform mixing
- Ceramic, bricks, refractory: intermittent and continuous dryers
- Surfaces treatment: painting kilns, enamelling kilns and dryers
- Printing and packing: air heaters for rotogravures, flexographic and coupling and adhesive coating machines
- Food: cereal, fodder and tobacco dryers, roasters
- All intermittent and continuous dryers

REGULATION TYPE

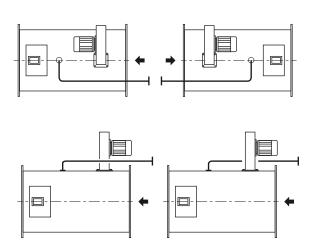
 Gas Modulant: provides for the adjustment of the fuel only via floating or analog (optional) motorized valve, while the flow rate of the combustion air is calibrated to allow the combustion at maximum capacity.
 Max. ÷ min. ratio 10:1

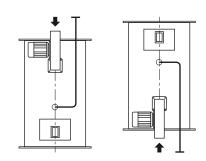
All the typologies above mentioned refer to generators with combustion air supplied by an electroblowing fan. In case the installation is an "Open Back" type, any variation in the process air flow affects the speed of the combustion agent, that should be consequently adjusted by the means of diaphragms, with the aim to guarantee a speed between 10 and 20 m/s all along the length of the burner head.

GENERATOR CONFIGURATION



Orientations showed in the pictures below are the most commonly used, but they can be changed following the customer requests in order to satisfy the installation requirements. Our Technical Service is always at your disposal for the necessary explanations and assistance to optimize the installations.





Examples of applications



TEXTILE



PAPER



DRYERS



INDUSTRIAL PAINTING/COATING AUTOMOTIVE



HEAT SURFACE TREATMENT



METALLURGICAL



AUTOMATION AND SUPERVISING



ENVIRONMENT



FOOD



Working temperatures: $100^{\circ}C \div 250^{\circ}C$ Types of burners:

- Radiant tube burners
- High ratio monoblock burners
- Model of the main burners:
- MVRT (properly equipped)
- MB LMT

Type of combustion systems:

• Systems of more burners working together (possibility to order the radiant tube also)



- Machine: dryer
- Purpose: drying of textile printing
- Burner: MB LMT TR 360
- Total power installed: 360 kW



- Machine: dryer
- Purpose: drying of textile printing
- Burner: MB LMT TR 235
- Total power installed: 235 kW



- Machine: stenter
- Purpose: drying of textile printing
- Burner: MB LMT 235
- Total power installed: 235 kW



Working temperatures: 100°C ÷ 200°C Types of burners:

- Radiant tube burners
- High ratio monoblock burners
- Duct burners

Model of the main burners:

- MVRT (properly equipped)
- DBC / DBO / HGC

Type of combustion systems:

• systems of more burners working together

• duct burners systems equipped for the specific use



- Machine: Tissue Yankee Hood
- Purpose: drying of "Tissue" paper
- Burner: HGC 2100 SX
- Total power installed: 2440 kW



- Machine: oven for resin drying
- Purpose: drying resin for plastic laminates
- Burner: MB LMT TR 360
- Total power installed: 360 kW



- Machine: oven for resin drying
- Purpose: drying resin for plastic laminates
- Burners: 3x MB LMT TR 360
- Total power installed: 1440 kW



Working temperatures: 80°C ÷ 250-300°C

- Types of burners:
- Duct burners
- High ratio monoblock burners
- Medium velocity burners

Model of the main burners:


- DBC / DBO / HGC
- MVRT

Type of combustion systems:

- hot gas generator
- systems of more burners working together



- Machine: dryer
- Purpose: drying of rock wool
- Burners: 5x HGC 750 LB40 O-SX
- Total power installed: 1440 kW



- Machine: dryer
- Purpose: drying of rubber molds
- Burners: 3x MVRT 140
- Total power installed: 480 kW



- Machine: painting dryer
- Purpose: drying of coated sheets
- Burner: DBO 1200
- Total power installed: 1200 kW



INDUSTRIAL PAINTING / COATING AUTOMOTIVE

Working temperatures: $20^{\circ}C \div 250^{\circ}C \div 850^{\circ}C$ Types of Burners:

- Duct burners
- High ratio monoblock burners
- Model of the main burners:
- DBC / DBO / HGC
- MB LMT

Type of combustion systems:

supply of big surface duct burner fitted for large quantity of process air to be installed at service of the preparation and painting zones, customized of the main burners suitable for the oven installation
incinerator systems for VOC and other toxic waste gases



- Machine: drying oven
- Purpose: drying of painting of plastic parts
- Burner: MB LMT 360
- Total power installed: 360 kW



- Machine: hot air supply unit for spray booth
- Purpose: drying of painting of metal parts
- Burner: DBO 2600
- Total power installed: 2600 kW



- Burner: DBO 2600
- Total power installed: 2600 kW



HEAT-SURFACE TREATMENT

Working temperatures: 100°C ÷ 600°C Types of burners:

- Radiant tube burners
- Medium velocity burners
- Duct burners

Model of the main burners:

- MVRT (Properly equipped)
- HTC / HTS
- DBC / DBO / HGC

Type of combustion systems:

• systems of more burners working together (possibility to order the radiant tube indirect and for immersion also)

• single burners fully equipped and ready for operating



- Machine: paint dryer
- **Purpose:** drying of painted parts finishing
- Burner: DBC 24
- Total power installed: 300 kW



- Machine: paint dryer
- Purpose: air treatment
- Burner: DBC 1500
- Total power installed: 1500 kW



- Burner: HTC 3500 S/0
- Total power installed: 3500 kW



METALLURGICAL

Working temperatures: 600°C ÷ 900°C Types of burners: • Medium/High velocity burners Model of the main burners: • HTC / HTS properly equipped

Type of combustion systems:


• Systems of more burners working together



- Machine: cementation oven
- Purpose: heat treatment of mechanical parts
- Burners: 4x HTS 300 S/90
- Total power installed: 2000 kW



- Machine: annealing oven
- Purpose: cylinder annealing
- Burners: 16x HTS 190 S/90
- Total power installed: 1650 kW



- Machine: annealing oven
- Purpose: cylinder annealing
- Burners: 16x HTS 190 S/90
- Total power installed: 1650 kW



AUTOMATION AND SUPERVISING

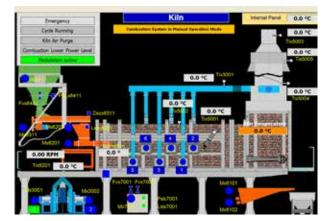
Working temperatures: any Types of burners: any Model of the main burners: any

Description:

Control panels engineered for the management of the all different industrial systems, combustion or automation, are well integrated and showed on our synoptic (local control trough touch-screen or remote control trough personal computer)











Notes

.

. . .

Subsidiaries ELCO

GERMANY

ELCO GmbH Dreieichstraße 10 64546 Mörfelden-Walldorf Tel. +49 (0)6105 287-287 Fax +49 (0)6105 287-199

SWITZERLAND

Elcotherm AG

Sarganserstrasse 100 7324 Vilters Tel. +41 (0)81 725 25 25 Fax +41 (0)81 723 13 59

FRANCE

14, rue du Saule Trapu Parc d'activité du Moulin 91882 Massy Tel. +33 01 60 13 64 64 Fax +33 01 60 13 64 65

UK & IRELAND

Ariston Thermo UK Ltd Suite 3, The Crown House Blackpole East, Blackpole Road, Worcester WR3 8SG Tel. +44 01905 788010

NETHERLANDS

Elco Burners B.V. Meerpaalweg 1 - 1332 BB Almere P.O. box 30048 - 1303 AA Almere Tel. +31 088 69 573 11 Fax +31 088 69 573 90

AUSTRIA

ELCO Austria GmbH Aredstraße 16 - 18 2544 Leobersdorf Tel. +43 (0)2256 639 99 32 Fax +43 (0)2256 644 11

ITALY

Via Roma 64 31023 Resana (TV) Tel. +39 0423 719 500 Fax +39 0423 719 580

CHINA

Ariston Thermo (China) Co., Ltd. F/15, V-Capital Bldg, No. 333 Xian Xia Road 200336 Shanghai Tel. +86 21 6039 8691 Fax +86 21 6039 8620

Contact us to know more about our products and solutions

www.elco-burners.com contact@elco-burners.com

Version 1.3 | 29/02/2024

All rights reserved | ELCO declines all responsibility for any printing mistakes or any content transcription in the present document and reserves the right to modify, without prior notice, any product datas or characteristics